

VIETNAM DAILY

[Market Commentary]

Stock market rallied after the Ho Chi Minh Stock Exchange (HSX) disclosed it was cooperating with FPT to build a temporary trading system for three to four months which should process three to five million orders per day

[Futures/ETFs]

Futures roses along with global stocks' rallies

[Market Movers]

REE, DXG

March 30, 2021

		Chg
	Index	(%, bp)
Ho Chi Minh	1,186.36	+0.91
VN30	1,190.86	+0.91
VN30 futures	1,191.20	+0.69
Hanoi	281.14	+1.80
HNX30	415.47	+2.17
UPCoM	80.63	+0.14
USD/VND	23,071	-0.02
10-yr govt bond (%)	2.40	+0
Overnight rate (%)	0.27	+9
Oil (WTI, \$)	61.34	-0.36
Gold (LME, \$)	1,699.31	-0.75



Market Commentary

VNIndex 1,186.36P (+0.91%) Volume (mn shrs) 707.5 (+23.0%) Value (U\$mn) 734.6 (+16.8%)

HNXIndex 281.14P (+1.80%) Volume (mn shrs) 160.8 (-9.4%) Value (U\$mn) 110.7 (+1.2%)

UPCoM 80.63P (+0.14%) Volume (mn shrs) 53.7 (-6.7%) Value (U\$mn) 33.9 (+0.1%)

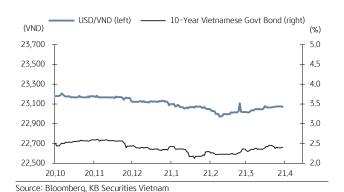
Net foreign buy (U\$mn) -8.5

Stock market rallied after the Ho Chi Minh Stock Exchange (HSX) disclosed it was cooperating with FPT to build a temporary trading system for three to four months which should process three to five million orders per day. Securities stocks like VNDirect (VND, +3.8%), Ho Chi Minh City Securities (HCM, +2.1%), and SSI Securities (SSI, +1.3%) were the first to benefit from the news. A research by Savills showed Vietnam had low warehouse operating costs. This made Vietnam an attractive destination for multinational companies, boosting real estate parks Kinh Bac City Development (KBC, +3.1%) and Sonadezi (SNZ, +1.2%). Vingroup (VIC, +3.7%) closed up since it started Lang Van – Da Nang project on 1,000 hectares of land with a capital VND35,000 billion. Residential real estate companies such as Dat Xanh Group (DXG, +1.7%) and Tan Tao Investment (ITA, +0.3%) traded higher as real estate market in Ho Chi Minh City was rebounding, earning the city budget VND3,351 billion in 1Q (up 66.5% YoY). Foreigners netsold Vietcombank (VCB, -0.5%), Vinhomes (VHM, +0.1%) and Vincom Retail (VRE, -1.4%).

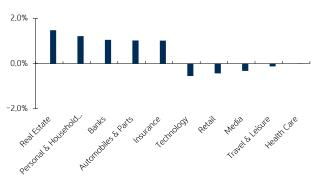
VN Index & HNX Index



USD/VND & 10-year government bond rates



VN Index sector performance



Source: Bloomberg, KB Securities Vietnam

Vietnam - 3-mth cumulative net foreign buy



Source: FiinPro, KB Securities Vietnam

Futures/ETFs

VN30 1,190.86P (+0.91%)
VN30 futures 1,191.2P (+0.69%)
Open 1,182.8P
High 1,194.4P
Low 1,179.1P

Futures roses along with global stocks' rallies. The basis opened at 2.73bps and moved between minus 2.5 and 2.3bps before closing at 0.34bps. Foreigners were net sellers and trading volumes continued to decline.

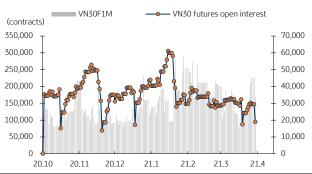
Contracts 131,006 (-21.8%)

VN30 futures & VN30 index



Source: Bloomberg, KB Securities Vietnam

VN30 futures volume & open interest



Source: Bloomberg, KB Securities Vietnam

Front month VN30 futures basis



Source: Bloomberg, KB Securities Vietnam

Vietnam ETFs - 3-mth cumulative net buy

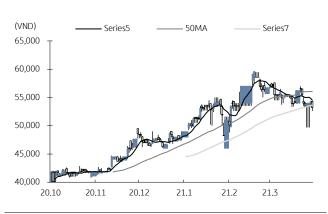


Source: FiinPro, KB Securities Vietnam

3 ★ KB Securities | VIETNAM

Market Movers

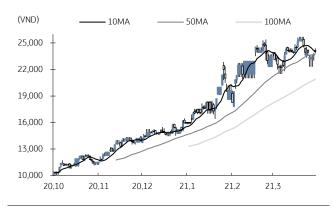
Refrigeration Electrical Engineering (REE)



Source: Bloomberg, KB Securities Vietnam

- REE closed down 2% to VND53,200
- REE Management proposed not to pay dividends for 2020 performance to ensure capital sources for 2021 power, water and real estate projects.
- The company's 2021 earnings and revenue targets are VND1,769 billion and VND6,934 billion, respectively up 8.7% and 24.5% YoY.

Dat Xanh Group (DXG)



Source: Bloomberg, KB Securities Vietnam

- DXG closed up 1.7% to VND24,050
- DXG expected to post VND1,600 1,700 billion in 2021 earnings (of which VND500 billion in 1Q alone), a sharp increase compared with the loss of VND496 billion logged in 2020.
- DXS, a subsidiary of DXG, planned to offer 72 million shares, or 20% of capital at VND32,000 apiece.

KBSV Model Portfolio

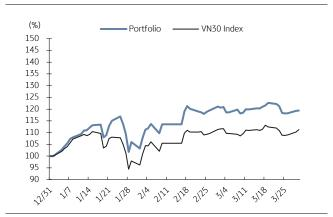
KBSV Research Team

Investment approach:

- Seeks to outperform the VN30 Index by identifying the most attractive stocks within our coverage universe over the next 3 months
- Employs a risk-managed exit strategy that sets a profit target of +30% and stop loss of -15%
- Uses an equal-active-weight (with monthly rebalancing method) approach that allocates 100% of the portfolio to stocks that, at times, can include a VN30 index ETF

	VN30 Index	Master Portfolio
Daily return	0.91%	0.09%
Cum. return	11.22%	19.36%

Performance vs VN30 Index



KBSV domestic model portfolio

Ticker	Inclusion date	Close 21/03/30	Daily return (%)	Cumulative return (%)	Main investment catalysts
					- Optimizing revenue from DMG & TGDD chains
M obile World (M WG)	19/08/09	129,400	-0.5%	11.6%	- BHX expects to reach break-even point soon at stores and distribution centers
(IVI VV G)					- In the long term, BHX aims to capture 10-15% of the food retail market
					- Leader in mid- to high-end housing & Japanese partners for large urban area (UA) projects
Nam Long Invest (NLG)	19/06/03	34,800	0.0%	42.3%	- Largest urban area developer (Mizuki Park UA, Akari City UA & Waterpoint US)
Phu Nhuan					- Strong topline supported by transaction volumes (2018 +34%) & ASPs (2018 +5%)
Jewelry	19/03/22	84,500	-0.6%	10.2%	- Strongest customer base to capture lucrative watch segment (5%of sales by 2022E)
(PNJ)					- Core business activities growing again after the "ERP" incident
Military Book					- Military Insurance Corporation (MIC) non-life premiums to boost 2019 non-bank income
Military Bank (MBB)	18/12/18	28,300	0.2%	66.5%	- Retail loan mix (Mcredit) supports 4%NIM against pricing competition (ACB/MBB)
(MIDD)					- M credit work-in-progress but low-cost funding from Shinsei triples key cash loan mkt
Defrice Floo Fee					- Office lease management & E-town Central occupancy generates stable cash flow
Refrig Elec Eng (REE)	18/10/11	53,200	-2.0%	56.5%	- Strategic investments in utility industry provides stable/long-term dividend stream
FPT Corp					- Software outsourcing foothold in Japan/US/Asia-Pacific/EU drives 25%overseas CAGR
(FPT)	18/09/06	77,100	-0.6%	130.3%	- Telecoms stable 15%growth/solid subscriber growth & profitable Pay-TV from 2020E
(****)					- 20%+ earnings momentum by 2020E
Vietin Bank					- Building on strong earnings recovery in 2019 & optimistic outlook for 2020
(CTG)	01/31/2020	40,400	1.0%	65.6%	- Growing expectations for capital increase in 2020 to offset loan-growth concerns
(0.0)					- Already improved asset quality and benign credit risks for 2020
PV Gas					- Gain benefit from growing LNG demand
(GAS)	20/12/11	89,600	0.1%	22.1%	- Expectation on global oil price recovery
(6/10)					- Attractive valuation
Lla a Dha Cua un					- Steel consumption starts to rebound
Hoa Pha Group (HPG)	19/12/04	46,450	0.3%	137.7%	- Construction steel prices show signs of rising again
(1 11 0)					- Increased capacity from Dung Quat project helps HPG expand market share
Kinhbac City	<u>-</u>	- 			- Strong pricing for upcoming land sales after Trang Due urban land sales in 4Q19
Development	20/03/09	38,600	3.1%	18 1.8 %	- Beneficiary of more production facilities from EU companies after EU-Vietnam FTA
(KBC)					- Re-location of supply chains from China after COVID-19 scare

Source: Bloomberg, KB Securities Vietnam

Market Monitors

Ho Chi Minh - Net foreign buys/sells

	Chg	For, own	Net buy
Ticker	(%)	(%, -1d)	(VND bn)
VIC	3.7%	14.2%	153.6
STB	6.8%	9.1%	72.4
GEX	3.0%	10.9%	65.1
VND	3.8%	20.7%	28.3
HPG	0.3%	30.2%	21.8
	Chg	For, own	Net sell
Ticker	(%)	(%, -1d)	(VND bn)
VCB	-0.5%	23.5%	-166.4
VHM	0.1%	22.3%	-132.2
VRE	-1.4%	30.6%	-88.7
CTG	1.0%	27.4%	-78.8
GAS	0.1%	2.9%	-60.1

Source: FiinPro, KB Securities Vietnam

Sectors - Top 5 best/worst weekly performance

	Chg	Key
Top 5 best performers	(%)	stocks
Personal & Household Goods	5.7%	TCM, STK
Real Estate	2.2%	VIC, FLC
Construction & Materials	1.2%	VGC, VCG
Travel & Leisure	0.2%	VJC, RIC
Health Care	0.0%	PME, IMP
	Chg	Key
Top 5 worst performers	(%)	stocks
Chemicals	-4.0%	GVR, VFG
Media	-3.1%	ADG, YEG
Insurance	-2.9%	BVH, BMI
Oil & Gas	-2.9%	PLX, PVD
Technology	-2.1%	FPT, SAM

Source: Bloomberg, KB Securities Vietnam

Hanoi – Net foreign buys/sells

	Chg	For, own	Net buy
Ticker	(%)	(%, -1d)	(VND bn)
SHB	9.8%	3.7%	-2.2
SHS	1.1%	9.0%	0.6
BAX	0.7%	9.7%	0.6
CDN	4.4%	21.5%	0.5
DP3	-3.7%	1.8%	0.3
	Chg	For, own	Net sell
Ticker	(%)	(%, -1d)	(VND bn)
PVS	1.3%	9.1%	-12.3
AMV	2.5%	2.7%	-1.8
GLT	-0.4%	17.7%	-1.2
PVC	1.9%	9.4%	-1.0
MCF	6.6%	11.5%	-0.6

Source: FiinPro, KB Securities Vietnam

Sectors - Top 5 best/worst monthly performance

	Chg	Key
Top 5 best performers	(%)	stocks
Personal & Household Goods	8.4%	TCM, STK
Automobiles & Parts	2.4%	HHS, TMT
Health Care	2.1%	IMP, PME
Construction & Materials	1.3%	CII, ROS
Basic Resources	1.2%	NKG, TTF
	Chg	Key
Top 5 worst performers	(%)	stocks
Oil & Gas	-5.4%	PLX, PVD
Media	-4.2%	YEG, ADG
Food & Beverage	-4.1%	VNM, SAB
Chemicals	-3.1%	GVR, VFG
Insurance	-2.6%	BVH, BMI

Source: Bloomberg, KB Securities Vietnam

Vietnam - Focus stocks

Caat	Co.do	Comparis	Dei	Mkt cap	Trading value	For	P/E	(X)	EPS	ROE	(%)	P/B	(X)	Performance (%)			
Sector	Code	Company name	Price	(VNDbn, USDmn)	(VNDmn, USDmn)	avail (% - 1d)	20E	21E	CAGR (%)	20E	21E	20E	21E	1D	1W	1M	YTE
	VIC	VINGROUP JSC	110,000	372,067 (16.170)	191,012	22.5	54.6	38.4	11.1	8.2	11.3	4.2	3.8	3.7	9.9	7.3	
	VHM	VINHOMES JSC	103,200	339,478 (14.753)	212,879 (9.2)	26.6	10.4	8.6	35.9	31.0	28.2	2.8	2.1	0.1	-2.4	-5.2	
Real	VRE	VINCOM RETAIL JS	34,850	79,190 (3.442)	167,194 (7.3)	17.8	26.1	20.4	-7.6	9.3	11.0	2.4	2.1	-1.4	-4.5	-1.8	
estate	NVL	NOVA LAND INVES	81,500	86,712 (3.768)	180,624 (7.8)	31.3	20.4	17.5	6.7	11.4	11.4	2.6	2.2	0.9	0.9	1.4	2
	KDH	KHANGDIENHOUSE	34,300	19,167 (833)	50,554	11.6	13.9	10.5	18.0	15.2	17.6	1.9	1.7	0.0	-3.2	-4.7	
	DXG	DAT XANH GROUP	24,300	12,594 (547)	179,277 (7.8)	13.9	18.9	9.0	-	10.2	18.4	1.6	1.4	1.7	0.4	2.3	:
	VCB	BANK FOR FOREIGN	102,000	378,305 (16.441)	122,557 (5.3)	6.3	16.6	13.5	17.8	20.4	21.3	3.0	2.5	-0.5	-1.0	-3.5	
	BID	BANK FOR INVESTM	43,400	174,556 (7.586)	112,141 (4.9)	12.7	17.4	12.3	-5.3	12.0	15.4	1.9	1.6	0.7	-1.9	- 1.7	-
	TCB	VIETNAM TECHNOLO	38,900	136,341 (5.925)	438,759 (19.0)	0.0	9.5	8.2	14.3	18.2	17.6	1.6	1.3	1.3	-1.0	2.0	
	CTG	VIETNAM JS COMM	36,800	(5.955)	(20.4)	1.4	9.1	8.4	61.1	17.9	17.1	1.5	1.4	1.0	-0.2	8.5	
Banks	VPB	VIETNAM PROSPERI	41,300	(4.406)	(8.7)	0.0	9.2	7.7	18.8	19.9	19.9	1.7	1.4	1.0	1.0	12.4	
	MBB	MILITARYCOMMERC	26,200	73,327	451,545 (19.6)	0.0	7.7	6.4	14.6	19.8	20.1	1.4	1.2	0.2	-0.2	2.4	
	HDB	HDBANK	25,500	40,641 (1.766)	(5.1)	4.2	7.6	6.4	23.4	18.9	18.7	1.6	1.3	0.8	-1.1	4.2	
	STB	SACOMBANK	18,600	33,548	543,599 (23.6)	14.0	14.1	8.5	32.4	9.5	13.5	1.2	1.1	6.8	9.0	11.7	
	TPB	TIEN PHONG COMME	27,850	(1.249)	(6.3)	0.0	7.3	5.3	37.5	23.3	24.1	1.4	1.1	1.5	-1.8	0.9	
	EIB	VIETNAM EXPORT-I	18,500	(988)	(0.4)	0.2	40.2	38.8	27.3	3.6	3.6	1.4	1.4	3.2	2.6	7.7	
Insurance	BVH	BAOVIETHOLDING	61,900	45,950 (1.997)	(2.1)	21.0	27.4	21.9	15.2	8.2	9.5	2.1	2.0	1.4	-2.8	1.5	
	ВМІ	BAOMINHINSURANC	26,700	2,439 (106)	9,736	14.2	12.6	11.0	8.4	9.3	10.2	1.0	0.9	-0.4	-6.6	0.8	
	SSI	SSISECURITIESC	33,300	19,947	350,411	55.4	14.2	13.3	0.0	12.7	12.8	-	-	1.3	-3.3	-4.2	
Securities	VCI	VIET CAPITAL SEC	55,000	9,108	(3.7)	71.9	13.9		-4.0	15.5	-	-	-	0.8	-0.2	20.4	
	HCM	HOCHI MINH CITY	29,200	(387)	(5.6)	52.4	17.9	-	-19.0	14.6	-	-	-	2.1	-1.1	6.7	
	VND	VNDIRECTSECURIT	27,500	5,734	160,659	27.2	-		36.3	11.2	-	-	-	3.8	2.2	9.0	
	VNM	VIETNAM DAIRYP	109,000	(9.900)	(13.8)	42.1	19.4	17.6	4.0	35.1	35.6	6.1	5.5	0.2	-1.0	-5.3	
Consumer	SAB	SAIGON BEER ALCO	192,500	(5.365)	(0.9)	36.9	21.1	18.6	7.3	25.5	26.2	4.8	4.5	1.0	-1.7	-6.9	
staples	MSN	MASAN GROUP CORP	95,100	111,712 (4.855)	(3.9)	16.5	41.5	22.8	-51.9	12.9	20.9	5.1	4.1	2.8	2.3	-2.0	
	HNG	HOANG ANH GIA LA	12,450	(600)	124,258 (5.4)	48.8	-	-	-	-	-	-	-	-0.9	-2.5	0.4	
Industrials	VJC	VIETJETAVIATION	131,800	69,042 (3.001)	74,343	11.0	63.7	22.5	-88.3	5.2	18.8	4.2	3.4	0.0	0.5	-2.6	
Industrials transport)	GMD	GEMADEPTCORP	33,100	9,976 (434)	78,168 (3.4)	10.8	21.7	17.4	-57.3	7.6	10.2	1.6	1.6	2.6	-1.0	1.0	
	CII	HOCHI MINH CITY	22,600	5,398	78,014	38.4	18.4	6.6	65.7	7.3	16.8	-	-	0.2	5.8	20.2	
	ROS	FLC FAROS CONSTR	3,670	2,083	(3.9)	46.4	-	-	-89.3	-	-	-	-	7.0	7.0	40.0	
Industrials (capital	GEX	VIETNAM ELECTRIC	21,600	10,411 (452)	159,633 (6.9)	37.7	21.1	11.1	-13.8	9.9	14.7	-	-	3.0	4.6	13.7	
goods)	CTD	COTECCONS CONSTR	73,200	5,438 (236)	66,314 (2.9)	3.6	10.6	10.1	-43.9	6.1	6.7	0.7	0.7	0.3	-2.9	-0.3	
	REE	REE	59,600	18,419 (800)	44,368 (1.9)	0.0	9.2	7.7	-4.5	14.7	15.3	1.3	1.2	-2.0	-4.1	-6.2	

Source: Bloomberg, KB Securities Vietnam

7

ЖЫ KB Securities ⊢ VIETNAM

Vietnam - Focus stocks

Sector	Code	Company name	Price	Mkt cap (VNDbn,	Trading value	For avail	P/E	(X)	EPS CAG	ROE	(%)	P/B	(X)	Pe	rforma	nce (%	,)
Sector	Code	Company name	FIICE	(VNDbn, USDmn)	(VNDmn, USDmn)	avaii (%, -1d)	20E	21E	R (%)	20E	21E	20E	21E	1D	1W	1M	YTD
	GAS	PETROVIETNAM GAS	90,100	172,447 (7.494)	73,138 (3.2)	46.1	16.8	16.4	- 17.5	19.1	19.3	3.2	3.1	0.1	-2.4	0.3	3.
Utilities	NT2	PETROVIETNAMNHO	22,850	6,578 (286)	18,975	31.4	14.5	11.4	-10.5	12.4	15.9	1.5	1.5	0.2	-1.1	-0.9	-9.
	PPC	PHA LAITHERMAL	26,200	8,400 (365)	13,246	34.1	10.6	10.2	-5.1	11.0	12.2	1.2	1.2	0.6	-2.2	-11.6	0
	HPG	HOA PHATGRP JSC	43,850	145,287 (6.314)	806,789 (35.0)	18.0	9.2	8.2	21.9	25.4	23.3	2.1	1.7	0.3	-0.3	1.9	12
	DPM	PETROVIETNAM FER	17,400	6,809 (296)	57,247 (2.5)	36.5	11.0	12.9	-0.5	8.9	7.7	0.9	0.9	-0.8	-1.3	14.8	2
Materials	DCM	PETROCA MAU FER	13,650	7,226 (314)	79,265 (3.4)	46.5	16.5	17.6	-4.5	9.0	8.3	1.4	1.4	-1.4	-0.9	27.8	23.
	HSG	HOA SEN GROUP	24,900	11,063 (481)	228,211 (9.9)	38.9	8.6	7.8	67.9	22.1	19.9	1.6	1.4	0.7	-2.6	5.1	25
	AAA	ANPHATBIOPLAST	TBIOPLAST 14,150	3,138 (136)	60,064	97.2	10.7	9.7	21.9	10.3	11.0	0.9	0.9	1.2	0.6	15.0	14
	PLX	VIETNAM NATIONAL	56,100	68,375 (2.972)	182,814 (7.9)	4.6	20.9	17.0	-49.7	15.9	17.2	2.9	2.8	-0.2	-3.0	-4.6	1
Energy	PVD	PETROVIETNAM DRI	23,400	9,854 (428)	219,390 (9.5)	39.9	32.6	20.1	- 11.9	1.7	3.1	0.6	0.6	2.7	-2.4	-3.6	39.
	PVT	PETROVIETTRANSP	17,900	5,793 (252)	77,648 (3.4)	35.9	8.4	7.7	-0.1	13.7	13.9	1.1	1.0	0.6	-2.5	0.9	22.
	MWG	MOBILEWORLD INV	139,500	65,024 (2.826)	90,725	0.0	12.1	9.4	13.7	28.0	28.9	3.0	2.5	-0.5	-1.2	-4.1	8
	PNJ	PHU NHUAN JEWELR	87,500	19,895 (865)	30,512 (1.3)	0.0	15.5	12.2	2.4	22.6	24.1	3.3	2.7	-0.6	0.4	-0.5	4
Consumer discretionary	YEG	YEAH1GROUP CORP	40,300	1,261 (055)	943 (0.0)	70.6	-	-	-	-	-	-	-	1.2	-2.1	-2.1	- 15
	FRT	FPT DIGITAL RETA	28,200	2,227 (097)	62,741 (2.7)	30.3	16.2	13.6	-75.2	10.2	14.1	-	-	-0.8	-1.9	8.0	-5
	PHR	PHUOC HOA RUBBER	61,900	8,387 (365)	49,845 (2,2)	34.6	9.7	9.7	41.2	26.4	23.4	2.3	2.4	0.2	-4.1	-3.3	-6
Healthcare	DHG	DHGPHARMACEUTIC	100,300	13,114 (570)	1,067 (0.0)	45.4	17.3	16.3	10.7	21.1	20.6	3.4	3.1	0.0	-0.6	-0.7	-4
. iodicilodi c	PME	PYMEPHARCOJSC	80,200	6,016 (261)	074 (0.0)	11.7	-	-	1.6	-	-	-	-	0.0	3.2	3.2	6
IT	FPT	FPTCORP	78,200	61,301 (2.664)	171,556 (7.4)	0.0	15.4	13.0	15.6	24.4	25.8	3.3	2.9	-0.6	-2.2	1.2	30

Source: Bloomberg, KB Securities Vietnam

KB SECURITIES VIETNAM RESEARCH

Head of Research – Nguyen Xuan Binh

binhnx@kbsec.com.vn

Macro/Strategy

Head of Macro & Strategy - Tran Duc Anh

anhtd@kbsec.com.vn

Macro Analyst - Thai Thi Viet Trinh

trinhttv@kbsec.com.vn

Market Strategist - Le Anh Tung

tungla@kbsec.com.vn

Equity analyst - Tran Thi Phuong Anh

anhttp@kbsec.com.vn

Equity (Hanoi)

Head of Equity Research (Hanoi) - Duong Duc Hieu

hieudd@kbsec.com.vn

Information Technology & Logistics Analyst - Nguyen Anh Tung

tungna@kbsec.com.vn

Property Analyst - Pham Hoang Bao Nga

ngaphb@kbsec.com.vn

Power & Construction Material Analyst - Nguyen Ngoc Hieu

hieunn@kbsec.com.vn

Equity (Ho Chi Minh)

Head of International Research (Ho Chi Minh) - Harrison Kim

harrison.kim@kbfg.com

Consumer & Retailing Analyst - Dao Phuc Phuong Dung

dungdpp@kbsec.com.vn

Oil & Gas & Fisheries Analyst - Nguyen Thanh Danh

danhnt@kbsec.com.vn

KB SECURITIES VIETNAM (KBSV)

Head Office:

Levels G, M, 2 & 7, Sky City Tower, 88 Lang Ha Street, Dong Da District, Hanoi, Vietnam Tel: (+84) 24 7303 5333 – Fax: (+84) 24 3776 5928

Hanoi Branch:

Level 1, VP Building, 5 Dien Bien Phu, Ba Dinh District, Hanoi, Vietnam

Tel: (+84) 24 7305 3335 - Fax: (+84) 24 3822 3131

Ho Chi Minh Branch:

Level 2, TNR Tower Nguyen Cong Tru, 180–192 Nguyen Cong Tru Street, District 1, HCMC, Vietnam Tel: (+84) 28 7303 5333 – Fax: (+84) 28 3914 1969

Saigon Branch:

Level 1, Saigon Trade Center, 37 Ton Duc Thang, Ben Nghe Ward, District 1, HCMC, Vietnam

Tel: (+84) 28 7306 3338 - Fax: (+84) 28 3910 1611

CONTACT INFORMATION

Institutional Client Center: (+84) 28 7303 5333 - Ext: 2656 Private Customer Care Center: (+84) 24 7303 5333 - Ext: 2276

Email: ccc@kbsec.com.vn Website: www.kbsec.com.vn

Investment ratings & definitions

Investment Ratings for Stocks

(based on expectations for absolute price gains over the next 6 months)

Buy:	Hold:	Sell:
+15% or more	+15% to -15%	-15% or more

Investment Ratings for Sectors

(based on expectations for absolute price gains over the next 6 months)

Positive:	Neutral:	Negative:
Outperform the market	Perform in line with the market	Underperform the market

Opinions in this report reflect the professional judgment of the research analyst(s) as of the date hereof and are based on information and data obtained from sources that KBSV considers reliable. KBSV makes no representation that the information and data are accurate or complete and the views presented in this report are subject to change without prior notification. Clients should independently consider their own particular circumstances and objectives and are solely responsible for their investment decisions and we shall not have liability for investments or results thereof. These materials are the copyright of KBSV and may not be reproduced, redistributed or modified without the prior written consent of KBSV. Comments and views in this report are of a general nature and intended for reference only and not authorized for use for any other purpose.